

2.2 Ton Finger Clamps modular vice set





11052

Material

Clamp rail: steel, hardened, with ground

Clamps: hardened steel, with spring steel clamping element.

Stops: spring steel.

Technical Notes

A low height, very powerful compact

These clamps have a unique sideways and downwards clamping action.

Tips

Provided with specially ground location bolts Ø10,2 - M10. Also available with serrated jaws.

Order No. Base Clamp Stop Type 11052.W0006 Modular Vice Set 2 pcs 11045.W0016 1 pc 11040.W0025 1 pc 11041.W0080




Clamping Torque



11040/CL2040		
Clamping Torque	Clamping Force	
N/m	N	
50	23000	
40	18000	
30	12500	
25	11500	
20	9500	



11070/CL2070		
Clamping Torque	Clamping Force	
N/m	N	
60	16500	
50	15000	
40	12000	
30	10000	
25	8000	
20	7000	




11081/CL2081		
Clamping Torque	Clamping Force	
N/m	N	
5	6600	
4.5	5500	
4	4900	



10940/CL0030		
Clamping Torque	Clamping Force	
N/m	N	
8.5	4000	
8	3800	
7	3400	
6	3000	
5	2500	
4	2000	

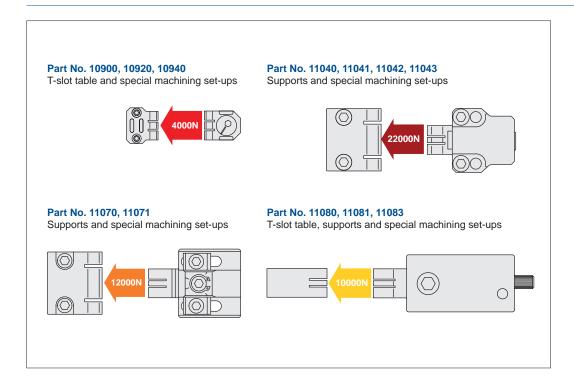
Mini Finger Clamps Application





Application

Unique Horizontal Clamping Set-Ups





Clamping & **Height Setting**

Unique Horizontal Clamping



Unique Action - "three finger" Clamping

Pull down AND clamp with the highest of clamping forces from 0,4 tons to 2,2 tons!

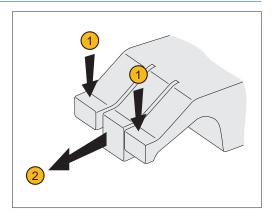
Used in our clamping series:

10900, 10940, 10880, 10920, 11040, 11041, 11042, 11043, 11070, 11071, 11080, 11081, 11082, 11083

Our horizontal clamps have a unique "three finger" arrangement ensuring components are both pulled down and clamped in the same motion. The face of the clamp is made of three parts or "fingers":

- Two outer flexible fingers (1); for pulling down the component to the work table.
- One solid central finger (2), to provide direct clamping action.

Available in two styles – smooth and serrated face. They can also cater for workpieces with an adverse angle on the clamping face – for example flame cut steel blanks.

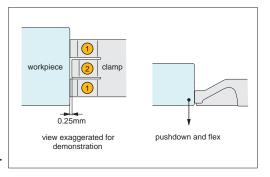


Clamping Action

Contact

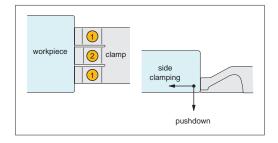
The clamps outer flexible fingers (1) are approx. 0,25mm longer than the solid central finger/ clamping stop (2), this slight difference in length means it is the flexible fingers which first come into contact with the workpiece.

As initial contact is made with the work-piece the flexible fingers (1) apply downward pressure forcing the workpiece down against the work table, the flexible fingers are compressed until they are the same length as the solid central finger/clamping stop (2)



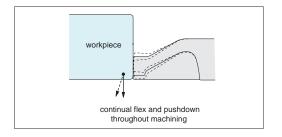
Clamping

As the solid central finger/clamping stop (2) comes into contact with the work-piece it applies high side clamping pressure to achieve clamping forces up to 2,2 tons (dependent upon clamping model selected).



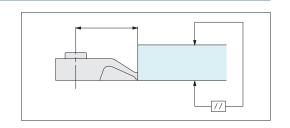
Machining

During machining the uniquely designed flexible fingers (1) continue to flex and twist applying downward pressure to keep the workpiece flat to the work table throughout.



Precision Positioning

The unique clamping action achieves precision positioning of workpieces ensuring the workpiece remains parallel to the reference surface.







Horizontal Clamping up to 2.2 tons

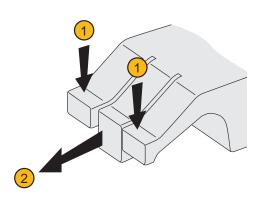


Unique Action - "three finger" Clamping


Our horizontal clamps have a unique "three finger" arrangement ensuring components are both pulled down and clamped in the same motion. The face of the clamp is made of three parts or "fingers":

- Two outer flexible fingers 1; for pulling down the component to the work table.
- One solid central finger 2, to provide direct clamping action.

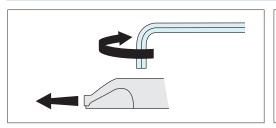
Available in two styles – smooth and serrated face. They can also cater for workpieces with an adverse angle on the clamping face – for example flame cut steel blanks.

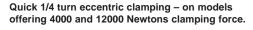


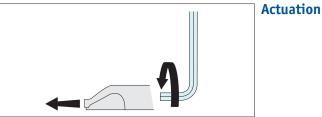




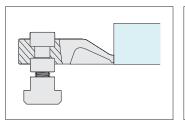
Options



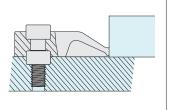




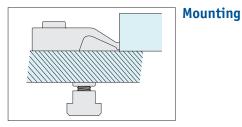
Rear screw clamping – on models offering 6500, 10000 and 22000 Newtons clamping force.



T-Slotted tables



Dedicated fixturing



Modular fixturing



