

# **1.2 Ton Finger Clamps** double vice set





11075

#### Material

Steel, hardened, with ground faces.

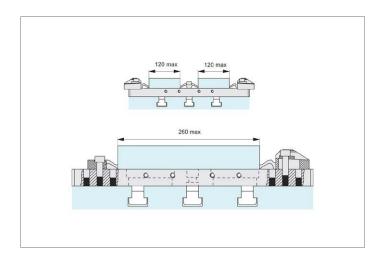
#### **Technical Notes**

For T-slot tables and fixture plates.

#### **Tips**

Provided with 2 x M12 fixing screws and centring locator.

Order No. Rail Stop Туре Clamp 1 pc 11046.W00015 11075.W0010 Vice Set 1 pc 11070.W0020 1 pc 11071.W0080



# **Mini Finger Clamps Application**

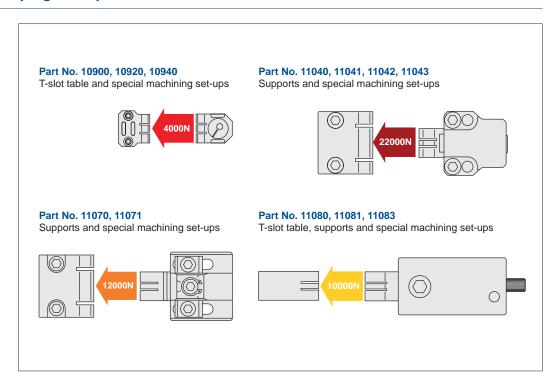


#### **Application**

HEAVY-DUTY SIDE CLAMPING



#### **Unique Horizontal Clamping Set-Ups**



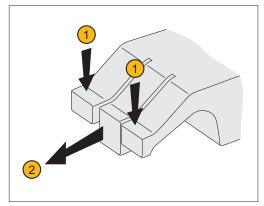


#### Unique Action - "three finger" Clamping

Our horizontal clamps have a unique "three finger" arrangement ensuring components are both pulled down and clamped in the same motion. The face of the clamp is made of three parts or "fingers":

- Two outer flexible fingers (1); for pulling down the component to the work table.
- One solid central finger 2, to provide direct clamping action.

Available in two styles – smooth and serrated face. They can also cater for workpieces with an adverse angle on the clamping face – for example flame cut steel blanks.



Pull down AND clamp with the highest of clamping forces – from 0,4 tons to 2,2 tons!

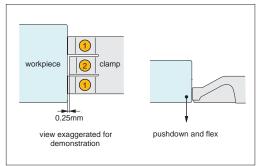
Used in our clamping series:

10900, 10940, 10880, 10920, 11040, 11041, 11042, 11043, 11070, 11071, 11080, 11081, 11082, 11083

#### **Clamping Action**

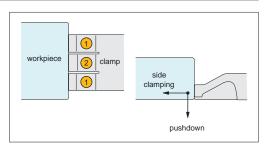
The clamps outer flexible fingers 1 are approx. 0,25mm longer than the solid central finger/clamping stop 2, this slight difference in length means it is the flexible fingers which first come into contact with the workpiece.

As initial contact is made with the work-piece the flexible fingers 1 apply downward pressure forcing the workpiece down against the work table, the flexible fingers are compressed until they are the same length as the solid central finger/clamping stop 2.



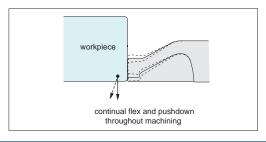
#### **Contact**

As the solid central finger/clamping stop 2 comes into contact with the work-piece it applies high side clamping pressure to achieve clamping forces up to 2,2 tons (dependent upon clamping model selected).



#### Clamping

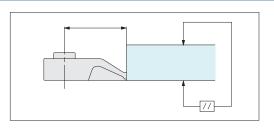
During machining the uniquely designed flexible fingers 1 continue to flex and twist applying downward pressure to keep the workpiece flat to the work table throughout.



#### **Machining**

#### **Precision Positioning**

The unique clamping action achieves precision positioning of workpieces – ensuring the workpiece remains parallel to the reference surface.





HEAVY-DUTY SIDE CLAMPING



## **Clamping Torque**



11040/CL2040		
Clamping Torque	<b>Clamping Force</b>	
N/m	N	
50	23000	
40	18000	
30	12500	
25	11500	
20	9500	



11070/CL2070		
Clamping Torque	<b>Clamping Force</b>	
N/m	N	
60	16500	
50	15000	
40	12000	
30	10000	
25	8000	
20	7000	



11081/CL2081		
Clamping Torque	<b>Clamping Force</b>	
N/m	N	
5	6600	
4.5	5500	
4	4900	



10940/CL0030		
<b>Clamping Torque</b>	<b>Clamping Force</b>	
N/m	N	
8.5	4000	
8	3800	
7	3400	
6	3000	
5	2500	
4	2000	





# Horizontal Clamping up to 2.2 tons

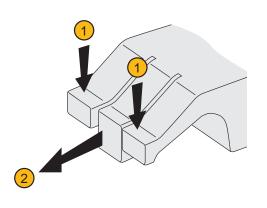


### **Unique Action - "three finger" Clamping**


Our horizontal clamps have a unique "three finger" arrangement ensuring components are both pulled down and clamped in the same motion. The face of the clamp is made of three parts or "fingers":

- Two outer flexible fingers 1; for pulling down the component to the work table.
- One solid central finger 2, to provide direct clamping action.

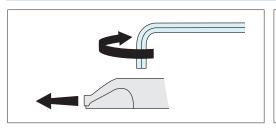
Available in two styles – smooth and serrated face. They can also cater for workpieces with an adverse angle on the clamping face – for example flame cut steel blanks.

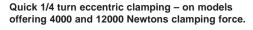


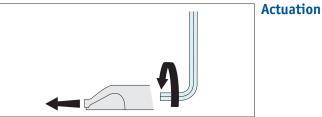




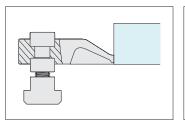
### **Options**



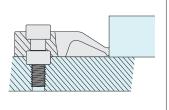




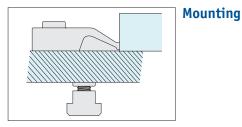
Rear screw clamping – on models offering 6500, 10000 and 22000 Newtons clamping force.



T-Slotted tables



Dedicated fixturing



Modular fixturing



