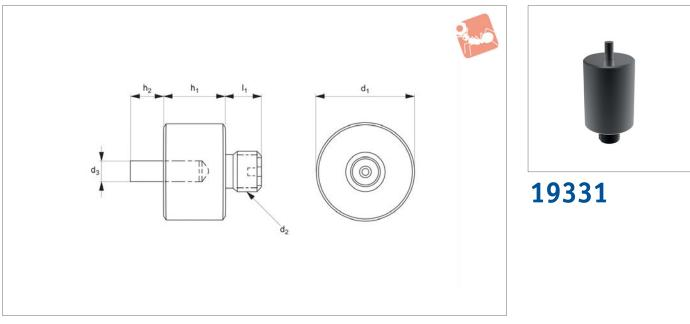


CMM Fixturing Stand off

with pin

Gauging & Inspection



Material
Carbon steel.

Important Notes

Provides point of rest and side stop for locating.

Order No.	d_1	d ₂	d ₃	h ₁	h ₂	I ₁	Weight
19331.W1325	13	M 8	3	25	6	6.4	91
19331.W1925	19	M 8	3	25	6	6.4	136









Wixroyd's CMM fixturing system is designed for easy assembly and high repeatability, eliminating the need to build dedicated fixtures. The system offers a highly accurate and flexible solution of holding parts while probing on CMMs.

Flexible

A variety of component parts as well as complete kits are available; to enable setup of fixtures in minutes.







- Aluminium base plates hole based system with alpha-numeric labelling for easy set-up and recording of fixture positions.
- Fixture towers ideal for fixturing of large vertical components.
- Soft-touch clamps non-marking clamps providing the ideal force for holding parts during CMM probing.
- Locating components rest pads, vee pads for cylindrical parts, pin rests etc.

