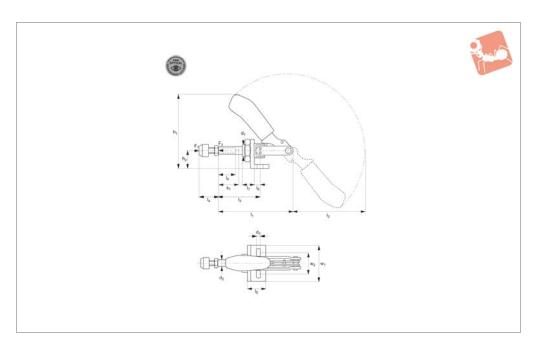


Push-Pull Type Toggle Clamps - Black for optical measuring equipment

Optical Measuring Toggle





42000.2

Material

Body: steel, matt black. Bushes: case hardened and pre-lubricated. Ergonomic soft feel, oil-resistant handle with large grip area.

Supplied complete with clamping screw

45020.2 (with rubber pad).

Technical Notes

For optical analysis applications.

Tips

Designed specifically for clamping of parts

during photometric measurement. Uniform matt black surface prevents reflection, enabling easy "knocking-out" of the clamp during optical analysis of a component.

Order No.	Size	F ₁ kN	F ₂ kN	Stroke s ₁	d_1	d ₂	Clamping screw d ₃	d_4	h_1	h ₂	I_1	Weight g
42000.W0501	1	1	1	20	M12x1,5	8	M 4x20	4.5	60	15	91	125
42000.W0502	2	2	2	26	M16x1,5	10	M 6x25	5.6	95	20	114	245
Order No.	I ₂		l ₃ min.	l ₄ min.	I ₅		I ₆ I ₇	I ₈		w_1		W_2
42000.W0501	72		24.5	12	20		20 16	7.0		30	16,0-19,5	
42000.W0502	105		32.5	17	34		25 19	12.5		50	31,8	3-36,0



Wixroyd Toggle Clamps

for optical measurement system



Meeting the Needs of Component Clamping During Optical Measurements



The black toggle clamps are especially suited for optical workpiece measurements.

The complete matt-black surface of the clamps prevents reflections. As a result, in the later evaluation of the measurement results on the PC, all un-needed clamp parts can be "knocked out" and only the actual workpiece is visible.

These toggle clamps are blackened using the Vario-Spektrox® process. This offers effective protection against corrosion and film rust formation. In addition, this process is less environmentally damaging.

Component Clamping

OPTICAL MEASURING TOGGLE CLAMPS



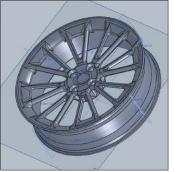
Optical Measurement Process

2



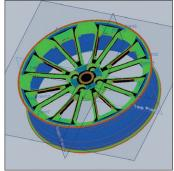
Marking and measuring

For overlaying of several pictures, circular markings are attached to the object. A stripe pattern is projected onto the object surface by a white-light projector and photographed by two cameras from different angles of view.



Evaluation

Within seconds, highly precise 3D coordinates of up to 4 million object points per measurement are calculated. For this, the black parts such as the toggle clamps are "suppressed".



Visualisation

Variances for the CAD are calculated. The 3D coordinates of the measurement points can be measured exactly and visualised in colour.

The complete 3D data set and the comparison results can be exported into common formats for further processing.

